

PC Board Mountable Pressure Sensor O-100 mV Output Gage Pressure

# Wide Temperature Range



# FEATURES

- TO-8 Package
- -20°C to +85°C Compensated Temperature Range
- ▶ ±0.1% Non-linearity
- $\blacktriangleright$  ±0.5% Temperature Performance
- 1.0% Interchangeable Span (provided by gain set resistor)
- ► Solid State Reliability
- ► Low Power

## STANDARD RANGES

Range	psid		
0 to 15	•		
0 to 30	•		
0 to 50	•		
0 to 100	•		
0 to 250	•		

- Medical Instrumentation
- Calibration
- > Process Control
- Factory Automation
- Air Flow Management
- Leak Detection

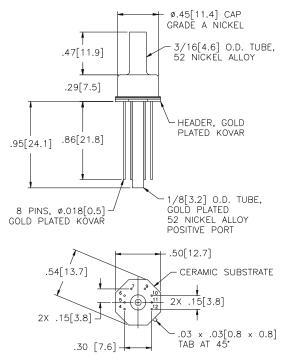
### DESCRIPTION

The Models 36 and 37 are high performance, temperature compensated, piezoresistive silicon pressure sensors packaged in a differential TO-8 configuration. They provide excellent performance and long-term stability.

Differential pressure ranges from 0-15 PSI to 0-250 PSI are available. Integral temperature compensation is provided over a range of  $-20^{\circ}$ C to  $+85^{\circ}$ C using laser-trimmed resistors. An additional laser-trimmed resistor is included in the Model 37 to normalize pressure sensitivity variations by programming the gain of an external differential amplifier. This provides sensitivity interchangeability of  $\pm 1\%$ .

Please refer to the low pressure section for information on products with operating pressures less than 0-2 PSI. For an uncompensated sensor (Model 35) please contact the factory for additional information.

### DIMENSIONS



DIMENSIONS ARE IN INCHES [mm]

#### PERFORMANCE SPECIFICATIONS

Supply Current: 1.5mA

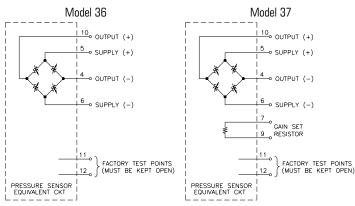
Ambient Temperature: 25°C (Unless otherwise specified)

PARAMETERS	MIN	TYP	MAX	UNITS	NOTES
Full Scale Output Span, (without gain set resistor)	75	100	150	mV	1
Zero Pressure Output			2	±mV	3
Pressure Non-linearity		0.05	0.1	±% Span	2
Pressure Hysteresis		0.01	0.1	±% Span	
Input Resistance	2500	3500	4500	Ω	
Temperature Error – Span		0.3	0.5	±% Span	3, 4
Temperature Error – Zero		0.1	0.5	±% Span	3, 4
Temperature Coefficient - Resistance		0.145		%/°C	4
Thermal Hysteresis – Zero		0.05		±% Span	4
Short Term Stability of Offset		0.05		±% Span	11
Short Term Stability of Span		0.05		±% Span	11
Long Term Stability of Offset		0.1		±% Span	12
Long Term Stability of span		0.1		±% Span	12
Supply Current	0.5	1.5	2.0	mA	5
Response Time (10% to 90%)		1.0		msec	6
Output Noise		1.0		μV p-p	7
Output Load Resistance	5			MΩ	8
Insulation Resistance (50 VDC)	50			MΩ	13
Pressure Overload			ЗX	Rated	9
Operating Temperature	-40°C to +125°C				
Storage Temperature	-50°C to +150°C				
Media	Non-corrosive Gas	10			
Weight	3 Grams				

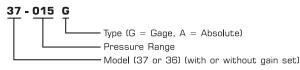
#### Notes

- 1. Output span of unamplified sensor.
- 2. Best Fit Straight Line.
- 3. For Models 36, 37, compensation resistors are an integral part of the sensor package; no additional external resistors are required. Pins 11 and 12 must be kept open. Model 37 is interchangeable only when used with a gain stage as shown in the Gain Set Circuit.
- 4. Temperature range: -20°C to +85°C in reference to 25°C.
- 5. Guarantees input/output ratiometricity.
- 6. For a zero-to-full scale pressure step change.

## CONNECTIONS



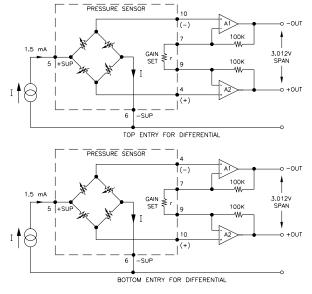
### **ORDERING INFORMATION**



7. 10 Hz to 1 kHz.

- 8. Prevents increase of TC-Span due to output loading.
- 9. 3X or 500 psi maximum, whichever is less. 20 psi for 2 psi and 5 psi versions.
- 10. Wetted materials are glass, ceramic, silicon, RTV, nickel, and aluminum.
- 11. Normalized offset bridge voltage: 7 days.
- 12. 1 year.
- 13. Between case and sensing element.

## **APPLICATION SCHEMATIC**



April 2000